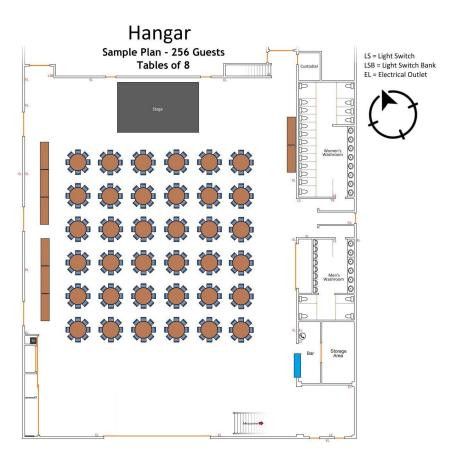
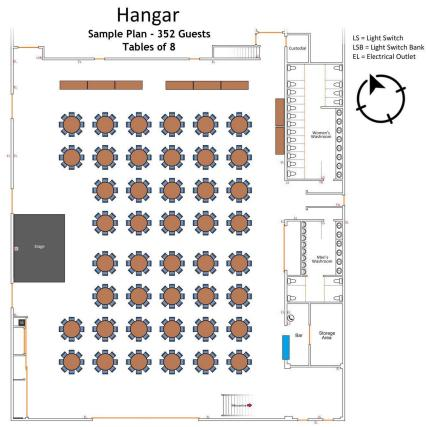



Hangar Floor Plans







LS = Light Switch LSB = Light Switch Bank EL = Electrical Outlet



Room Dimensions:

113.2′ x 79.6′

Equipment Inventory:

- 12 Long Rectangular Tables
- 52 x 5' Grey Round Tables
- 550 Metal Frame Chairs
- Stage 16' x 24' (restrictions apply)

